



LIKE NO OTHER

WHAT DRIVES YOU?

Your time is now. Use it to design, to innovate, to grow. Create a space for yourself. Map your life and follow your own road. Customise your experiences, and tell your own story.

Be like no other. Original. Independent. The new generation.

IGNIS. Like No Other.





LEADING WITH STRENGTH

The IGNIS has a powerful and strong road presence, with broad shoulders, chunky wheels, and a front grille as distinctive as you are.


EMBRACE YOUR ORIGINALITY

With LED projector headlamps set into the clamshell hood, and LED DRL with chic chrome finish, the IGNIS helps you show your true colours, with conviction. *Available in GLX only

THE PROFILE OF AN INNOVATOR

The IGNIS holds your position on the road firmly, with its four wheels planted on the extreme corners of the car – a stance that is immovable, just like your resolve to be a trail-blazer.

The Suzuki Progressive Triad, unique proportions, expressive wheel arches, and black alloy wheels all defy traditional design – just like you.







EXPRESSIVE OUTSIDE. IMPRESSIVE INSIDE.

The IGNIS cockpit experience is every bit as original and customised as you would expect. Its floating dashboard, dual tones, and elevated infotainment system give you the level of design control you need, and the right amount of style to pull off anything.

The dynamic look of the switchgear, complementing body-colour accents and carbon fibre styled AC louvres give you a driving experience that is as varied and multi-faceted as your own personality.

- 7" infotainment system with smartphone connectivity (GLX only)
- Power front and rear windows
- Electric power steering
- Climate control (GLX only)

TECH ADVANCEMENT AT YOUR FINGERTIPS

The IGNIS doesn't only look like iconic innovation, it also features advanced technology in all its internal and external functions. You have a push start, automatic climate control, reverse parking sensors, and a range of other convenient and high-tech features to keep you travelling down your road.

- Reverse parking-sensors (GLX only)
- Electronic adjustable door mirrors









A 7-inch touchscreen display enables intuitive operation of multimedia features including audio, hands-free phone, and smartphone integration. Features can be selected from the four main operating modes - Listen, Call, Drive and Connect. The 7" touchscreen infotainment system, with smartphone connectivity and reverse camera, works with Apple CarPlay, Android Auto[™] and Mirrorlink[™].* By connecting your compatible iPhone via USB, Apple CarPlay allows you to make phone calls, access your music, send and receive messages, and get directions all by voice command or a tap on the audio display. Android Auto puts Google Maps[™], Google[™] Search and other Google services at the driver's fingertips in a non-distracting way. Mirrorlink[™] lets various applications on your smartphone appear on the vehicle's touchscreen display, allowing you to access your smartphone's features. *Apple CarPlay is available in the countries listed at the following link: http://www.apple.com/ios/feature-availability/#applecarplay-applecarplay *For more details including iPhone models compatible with Apple CarPlay, see: http://www.apple.com/ios/carplay/ *Apple, Apple CarPlay and iPhone are trademarks of Apple Inc., registered in the U.S. and other countries. *Android Auto is available in the countries listed at the following link: https:/www.android.com/auto/#hit-the-road *Requires the Android Auto app on Google Play and an Android compatible smartphone running Android[™] 5.0 Lollipop or higher:

SYNCHRONISE YOURSELF

7" INFOTAINMENT SYSTEM WITH SMARTPHONE CONNECTIVITY AND REVERSE CAMERA

https://support.google.com/androldauto/#6140477

*Android and Android Auto are trademarks of Google LLC.

*MirrorLink[™] Is compatible with the smartphones listed at the following link: https://cert.mirrorlink.com/ProductListing/ MirrorLink[™] is a registered trademark of the Car Connectivity Consortium LLC.

SPACE FOR EVERYTHING. UP FOR ANYTHING.

Innovation and adventure always need a little more space. With generous headroom and legroom, 60-40 split seats, and convenient utility spaces, the IGNIS is designed with the comfort of passengers and changes in storage requirements in mind.








A STERLING PERFORMANCE

The IGNIS boasts an efficient but powerful 1.2 engine, getting you from A-B and further in style, at pace, without denting your budget.

The light weight of the engine improves fuel efficiency through better combustion, lower engine friction, and lower emissions. Delivering 61 kW of refined power at 6000 r/min, and 113 Nm at 4200 r/min, this engine ensures that you drive the way you live: energetically, responsively, and always forwardmoving.









SHIFTING YOUR PERSPECTIVE

This dynamo gives you an effortless, smooth, and inspiring drive, whether you choose a manual or an automated manual transmission (only available in GLX).



A SECURE JOURNEY

Key safety features come standard across the IGNIS range, so whatever your preference, you're protected. With a standard alarm and immobiliser, safety comes stadard with the IGNIS.

The Suzuki safety shield includes TECT body structure that absorbs and disperses energy from an impact, dual airbags, ABS with EBD, and front seatbelts with pre-tensioners and force limiters.

It includes the ISOFIX child seat restraint system that adheres to international standards, while a pedestrian-friendly bonnet, collapsible wipers, and impact-absorbing headlamps ensure anyone inside or outside the car is safer in an accident.



MAJOR SPECIFICATIONS

Steering	RHD
Number of doors	5-door
Engine	Petrol
	1.2ℓ
Drive system	2WD

DIMENSIONS

Overall length (mm)		3 700
Overall width (mm)		w/o wheel arch extensions: 1,660
		w/ wheel arch extensions: 1,690
Overall height (mm)		1 595
Wheelbase (mm)		2 435
Tread	Front (mm)	1 460
	Rear (mm)	1 470
Minimum turning radius (m)		4,7
Minimum ground clearance (mm)		180

CAPACITIES

Seating capacity		Persons	5
Fuel tank capacity		l	32
Luggage capacity *1	Max volume - fixed rear seat with 175/65R15 + steel wheel	ę	947
	Rear seatback folded (VDA method) - fixed rear seat with 175/65R15 + steel wheel	ę	469
	Rear seatback raised (VDA method) - fixed rear seat with 175/65R15 + steel wheel	ę	260

ENGINE

Туре		K12M
Number of cylinders		4
Number of valves		16
Piston displacement	cm3	1 197
Bore x stroke	mm	73.0 x 71.5

ENGINE (CONTINUED)

Compression ratio	
Maximum output	kW/rpm
Maximum torque	N-m/rpm
Fuel distribution	

TRANSMISSION

Туре	
Gear ratio	1 st
	2 nd
	3 rd
	4 th
	5 th
	Reverse
Final gear ratio	

CHASSIS

Steering	
Brakes	Front
	Rear
Suspension	Front
	Rear
Tyres	

WEIGHTS	
Kerb weight (min. / with full option)	kg
Gross vehicle weight	kg

FUEL CONSUMPTION

Average fuel consumption	ℓ /100km
Emissions	g/km

PERFORMANCE

Maximum speed	km/h
0-100 km/h	sec

11,0
61/6,000
113/4,200
Multi-point injection

5MT	5AMT
3,545	3,545
1,904	1,904
1,240	1,240
0,914	0,906
0,717	0,696
3,272	3,272
4,388	4,705

Rack & Pinion
Ventilated disc
Drum, leading and trailing
MacPherson strut with coil spring
Torsion beam with coil spring
175/65R15

850	860
1 2	280
5,1	4,9
119	114

165	155
11,6	13,0

MAJOR EQUIPMENT

Transmission	5MT	5MT / AMT
Grade	GL	GLX

CHASSIS

Tyres and wheels	175/65R15 + steel wheels with full wheel cover	\$
	175/65R15 + alloy wheels	\$
Spare tyre and wheel	175/65R15 + steel wheel	\$ \$

EXTERIOR

Wheel arch extensions			\$
Roof rails		-	\$
Front and rear bumpers	Body coloured	\$	\$
Front grille	Black	\$	-
	Black with chrome accent		\$
Outside door handles	Body coloured	\$	\$
Black-coloured A and B pillars		\$	\$
Tailgate opener	Handle-operated	\$	\$

VISIBILITY

Headlamps	Halogen multi-reflector	\$	
	LED projector	-	\$
Headlamp leveling device	Manual	\$	\$
Fog lamps	Front (halogen)	-	\$
Position lamps	LED		\$
Wipers	Front: 2 speeds (low, high) + intermittent + washer	\$	\$
	Rear: 1 speed + washer	\$	\$
Rear window demister		\$	\$
Outside door mirrors	Body coloured	\$	\$
	Electrically adjustable	\$	\$
	Electrically foldable		\$
	With built-in turn signal lamps	-	\$
Day / night rear-view mirror	Manual dimming	\$	\$

STEERING AND INSTRUMENT PANEL

3-spoke steering wheel	Urethane	\$ \$
	With audio controls	\$ \$

STEERING AND INSTRUMENT PANEL (CONTINUED)

STEERING AND INSTRUMENT FAMLE (CONT			
	With hands-free phone control	\$	\$
	Tilt-adjustable	\$	\$
Power steering		\$	\$
Tachometer		\$	\$
Information display	Digital clock	\$	\$
	Outside temperature gauge	-	\$
	Fuel consumption gauge (instantaneous / average)	\$	\$
	Driving range	\$	\$
	Average speed	\$	\$
	Gear shift indicator (5MT / AMT)	\$	\$ (5MT)
	Gear position indicator (AMT)		\$ (AMT)
Light-off and key reminder	Alarm	\$	-
Light-off reminder	Alarm		\$
Driver's seatbelt reminder	Lamp	\$	\$
Door ajar reminder	Lamp	\$	\$
Low fuel warning	Lamp	\$	\$
Meter illumination			\$
Instrument panel colour	Black & white with elastomer material	\$	\$
Centre & side louver bezels	Black	\$	
	Silver	-	\$

DRIVING AMENITIES

Electric windows	Front	\$	\$
	Rear	\$	\$
Central door locking	Switch on driver's side	\$	\$
Remote-control door locks	With hazard lamp answerback function	\$	\$
Keyless push start system			\$
Air conditioner	Manual	\$	-
	Automatic		\$
Heater		\$	\$
Pollen filter		\$	\$
Audio	Antenna (mounted at rear of roof)	\$	\$
	Front speakers	\$	\$
	Rear speakers	-	\$
	Front tweeters		\$

MAJOR EQUIPMENT

Transmission	5MT	5MT / AMT
Grade	GL	GLX

DRIVING AMENITIES (CONTINUED)

Audio (continued)	MP3 compatible CD player, USB + Bluetooth®*	\$
	7" touchscreen infotainment system with smartphone connectivity and reverse camera	\$

INTERIOR

Cabin lights	Front cabin light (3-position)	\$	\$
Sun visors	Driver's side	\$	\$
	- With ticket holder	\$	\$
	Passenger's side	\$	\$
	- With vanity mirror	\$	\$
Assist grips	Passenger's side	\$	\$
	Rear x 2	\$	\$
Cup holders	Front x 2	\$	\$
	Rear x 1	\$	\$
Bottle holders	Front x 2	\$	\$
	Rear x 2	\$	\$
Centre-lower box		\$	\$
Centre console ornament	Blue**		\$
	Titanium**	\$	\$
Shift knob	Black	\$	
	Chrome	-	\$
Parking brake release button	Black	\$	
	Chrome	-	\$
USB port	Instrument panel	\$	\$
12V accessory socket	Instrument panel	\$	\$
Foot rest	Driver's side	\$	\$
Remote fuel lid opener		\$	\$
Front & rear door trim colour	Black & white	\$	\$
Inside door handles	Black	\$	-
	Chrome		\$

INTERIOR (CONTINUED)

Inside door grips	Blue**	-	\$
	Titanium**	\$	\$
	Front doors	\$	\$

SEATS		
Front seats	Seat height adjuster (driver's side)	\$
	Seatback pocket (passenger's side)	\$ \$
Rear seats	60:40-split single-fold	\$ \$
	Head restraint x 2	\$ \$

LUGGAGE AREA

Luggage area cover Luggage area light Luggage area light

SAFETY, SECURITY, AND ENVIRONMENTAL COMPATIBILITY

ABS with EBD function		\$	\$
Brake assist function		\$	\$
SRS front dual airbags		\$	\$
Pedal release system	Brake & clutch	\$	\$
Seatbelts	Front: 3-point ELR seatbelts with pretensioners, force limiters	\$	\$
	Rear: 3-point ELR seatbelts x 2, 2-point seatbelt for centre seat	\$	\$
ISOFIX child seat anchorages	x2	\$	\$
Child seat tether anchorages	x2	\$	\$
Childproof rear door locks		\$	\$
Side impact door beams		\$	\$
Immobiliser		\$	\$
Security alarm		\$	\$
Parking sensors	Rear		\$
DRL (daytime running lights)	LED (integrated in headlamps)	-	\$
High-mount stop lamp	LED	\$	\$

📚 : Standard 🛛 - : Not Available

*: Bluetooth is a registered trademark of Bluetooth SIG, Inc.

**: Dependant on exterior colour.

\$	\$
\$	\$



EXTERIOR FINISHES

- **1** | Rear Boot Spoiler (Primed) Part No. 990J0M66R07-470
- 2 | Mirror Cover Uptown Red (RHD) for Sigma & Delta Part No. 84718M66R10-ZWR

Uptown Red (RHD) for Alpha & Zeta Part No. 84718M66R20-ZWR

Tinsel Blue (RHD) for Sigma & Delta Part No. 84718M66R10-ZWS

Tinsel Blue (RHD) for Alpha & Zeta Part No. 84718M66R20-ZWS

LIGHTS AND BUMPERS

- 3 | Side Body Moulding, large² Black / silver, set for left and right side. Part No. 990E0-62R07-000
- 4 | Side Body Moulding, , small² Black, set for left and right side. Part No. 990E0-62R08-000
- 5 | Front and Rear Under Spoiler Split Type Kit Part No. 990J0M66R07-510



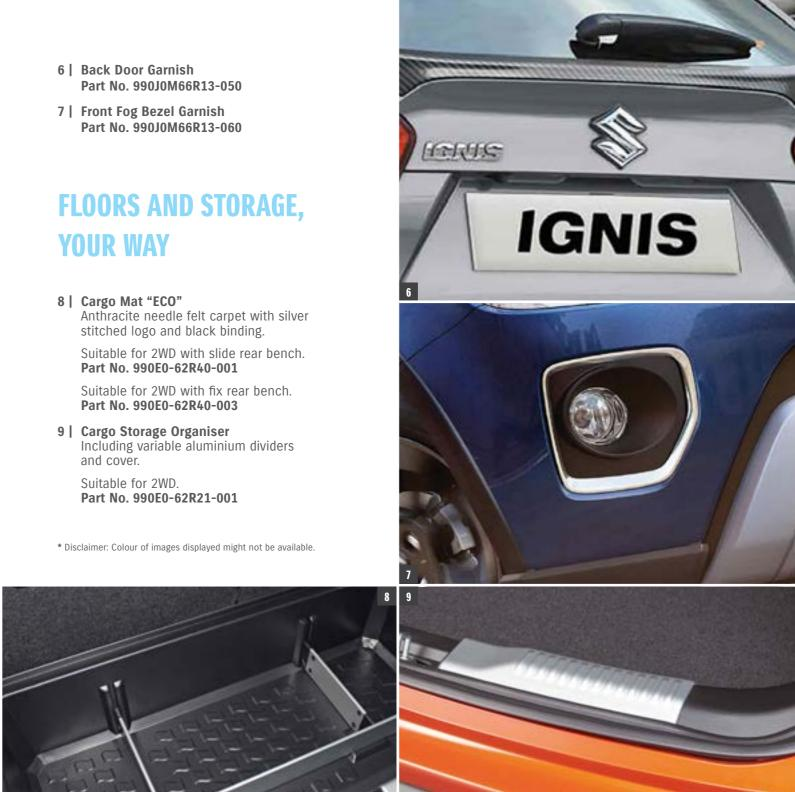


- Part No. 990J0M66R13-060

YOUR WAY

- stitched logo and black binding.

and cover.



WHEELS YOUR WAY

1 | Wheel Decal for 15" OE-Wheel With IGNIS logo, four-piece set. Available in following colours:

> Red Part No. 99000-990EJ-WA1

Blue Part No. 99000-990EJ-WA3

White Part No. 99000-990EJ-WA4

2 | Centre Cap

With Suzuki logo, four-piece set. Available in following colours:

Silver Part No. 990E0-61M78-CAP

Black Part No. 99236-62R00-DB7

Red Part No. 99236-62R00-ZNB

White Part No. 99236-62R00-26U



4





PROTECT YOUR IGNIS IN STYLE

3 | Rain and Wind Deflector Set Four-piece set, for front and rear windows. Part No. 990J0M66RQ0-010

* Disclaimer: Colour of images displayed might not be available.

GET THE RIGHT ACCENT

4 | Body Side Decal Available in following colours:

> Red Part No. 990E0-62R91-RED

> Blue Part No. 990E0-62R91-BLU

> White Part No. 990E0-62R91-WHT

> Orange Part No. 990E0-62R91-0RA

IN YOUR SPACE, YOU DECIDE

INTERIOR

1 | Interior Styling Kit Medium Grey Part No. 9990J0M66RPJ-090

Space Blue Part No. 990J0M66RPJ-100





ADD COLOUR AND COMFORT

- 2 | Sun Shade Set For rear passenger windows. Part No. 990E0-62R20-000 For rear window. Part No. 990E0-62R20-001
- 3 | Sports Gear Shift Lever Knob For 5MT, suitable for LHD and RHD with inlay and silver stitching. Part No. 28113-61M40-000
- 4 | Leather Boot For 5MT, suitable for LHD and RHD with silver stitching. Part No. 990E0-62R38-000
- 5 | USB Charging Socker² For rear seat passenger. Part No. 990E0-62R00-USB

Not in combination with rear USB socket, p/n 990E0-62R00-USB.
Not in combination with center armrest, p/n 990E0-62R35-000.
Disclaimer: Colour of images displayed might not be available.



PROJECT YOUR IGNIS IN STYLE

Arctic White Pearl



Glistening Grey Metallic



Midnight Black Pearl Limited



Stargaze Blue & Midnight Black



Silky Silver Metallic



Turgouise Blue Pearl Metallic



Lucent Orange & Midnight Black









SUZUKI COMPLETE

Suzuki understands that purchasing a new vehicle is a substantial investment. Our unwavering commitment to customer satisfaction is represented in our 'Suzuki Complete' package, which includes every aspect of after-sales support, with warranty, service plan, and roadside assistance standard.

Warranty

All Suzuki models are covered by a comprehensive manufacturer's warranty against any defects for a period of 5yr / 200 000 km. This is supported by a six year body corrosion warranty subject to terms and conditions.

Service Plan

The Suzuki Vitara Brezza benefits from a 2yr / 30 000km service plan. This plan includes the replacement of oil, the oil filter, fuel filter, brake fluid, air filter and accessory belts, but excludes tyres, brakes and other wear-andtear items.

Service Intervals

15 000 km or one year, whichever comes first.

Roadside Assistance

Every new Vitara Brezza comes with a roadside assistance plan. Some of the benefits offered by this comprehensive package include: battery and locksmith call-out services, mechanical and electrical, breakdown towing (accident towing is optional), emergency medical rescue, vehicle repatriation and a stand-by-you roadside security armed-response service.

All care is taken to ensure the accuracy of this brochure at the time of print approval. Specifications, features, prices and model availability may vary from those specified and may change without notice. Always consult your authorised Suzuki Dealer or refer to www.SuzukiAuto.co.za for the latest details on all models. SUZUKI AUTO South Africa (PTY) Ltd will not be held liable for any loss as a result of reliance on the content of this brochure, whether in negligence or otherwise. Vehicles are shown for illustrative purposes only and may not depict exact specifications. Published April 2022.

Part number 9900L-M66R5-BRO



SUZUKI AUTO SOUTH AFRICA (PTY) LTD | Tel: 0861 511 111 No.52 Saturn Crescent, Linbro Business Park, Frankenwald, Marlboro, Sandton www.SuzukiAuto.co.za



IGNIS