

## AMBITION COMES STANDARD

When ambition shapes design, you don't just get a compact sedan - you get presence. The new Suzuki Dzire carries itself with confidence, styled to look sharper, drive smarter and deliver far more than expected. It's refined, responsive and designed to move with the kind of energy that turns a daily drive into something worth showing up for.





## WHERE AMBITION BEGINS

The Dzire isn't here to blend in. It's here to change what a compact sedan can feel like, with attitude in its silhouette, intent in every feature, and the confidence of a car built to lead. It's made for those who don't just move through the day, they move with purpose. From the first glance to the final destination, the Dzire sets the tone. Sharp. Focused. Elevated.

## BUILT FOR THE RISE

The Dzire is for those getting their first car, or their first proper upgrade. For people who are stepping into independence, into career moves, into adulthood, and want their car to match that shift. It's for young professionals, new families, and self-starters who understand that true style speaks for itself.





## CONFIDENCE ON THE INSIDE

Step inside the Dzire and you'll find a space that balances sleek design with modern tech. The instrument panel features a textured finish that adds depth, while every detail is considered to elevate your drive. This isn't just a cabin, it's where ambition settles in and gets comfortable.



### DISPLAY AUDIO

The 7-inch touchscreen (GL+) responds quickly and intuitively. It supports both USB and Wi-Fi Apple CarPlay and Android Auto. Bluetooth connectivity and customisable shortcuts keep your music, maps and messages right where you want them.







Use voice commands to get directions, send and receive messages, make calls and control your playlists — all while keeping your hands on the wheel.



Connect to Google Assistant, access your apps and manage everything from the road — hands-free and distraction-free.





#### METER CLUSTER

The stylish meter cluster keeps key driving stats within easy view. From fuel economy and range to trip data, everything you need is clearly laid out to keep you informed with minimal distraction.

#### ACCESSORY AND USB SOCKETS

Both models come with a 12V accessory socket in the front, along with a USB-A and USB-C port for rear passengers. The GL+ model adds an extra USB-A port up front for added convenience.

#### DIGITAL AIR CONDITIONER

One-touch cooling keeps the cabin fresh. Every grade includes a digital AC system designed for clean, consistent airflow.

#### REAR AC VENTS

Cooling comfort reaches all corners. Rear AC vents ensure back seat passengers enjoy the same refreshing airflow as those up front, keeping every journey balanced and comfortable.





REVERSE CAMERA (GL+) & REAR PARKING SENSORS

Park with precision.
The built-in reverse camera gives you a clear view of what's behind you, while the rear parking sensors alert you to nearby obstacles.
Together, they make tight spots and tricky exits that much easier to handle.

#### CRUISE CONTROL (GL+)

Take the pressure off.

Maintain your speed with ease on long drives and open roads. It's comfort and control in one.



## INTERIOR AMENITIES

Smart storage that keeps your daily essentials organised, accessible, and always within arm's reach.

- Increased glovebox capacity: 6.02 litres
- Console box tray with drink holder
- Front door pockets
- Drink holder with rear seat armrest
- Additional storage with rear AC vent
- Rear door pockets

#### CARRY THAT ENERGY

Boot space? 378 litres. Plenty of room for everything that matters, without losing the Dzire's sleek silhouette. From luggage to shopping to gear for the weekend, it handles it all with ease.

















## MADE TO MOVE YOU FORWARD

The new Dzire delivers the perfect balance of performance and control, giving you a drive that feels fluid, focused and responsive.

## **Z12E ENGINE**

The new 1.2-litre three-cylinder petrol engine is built for balance - responsive in traffic and smooth on the highway. It produces 60 kW at 5 700 rpm and 112 Nm of torque at 4 300 rpm, giving you confident pull-off and easy overtaking without straining the tank. Fuel consumption is as low as 4.4 L/100 km, with emissions kept low to support cleaner, more efficient driving.



#### **HEARTECT PLATFORM**

Built on Suzuki's HEARTECT frame, the Dzire feels light but drives solidly. The curved underbody increases stiffness for sharper handling and safer control, while helping to distribute impact energy in the event of a collision.



#### **TRANSMISSION**

The CVT gearbox (available on GL+) offers a smoother, more efficient drive by reducing torque loss and optimising shift response. For those who prefer the feel of a manual, the 5-speed transmission is engineered for light engagement and quick gear changes, helping you make the most of the Dzire's performance on any road.



#### FRONT AND REAR SUSPENSION

The suspension setup is tuned for comfort and confidence. Roadholding feels tight and composed, while still providing comfort over uneven surfaces. Whether it's a speed bump or a long curve, the Dzire stays grounded.



## PROTECTED LIKE A PRO

Real confidence starts with real protection. The Dzire is loaded with safety features that work quietly in the background, so you can stay focused on the drive.



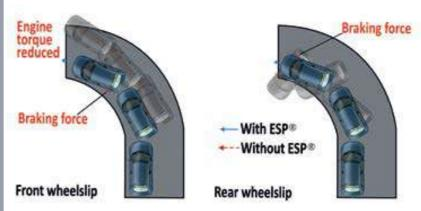
#### HILL HOLD CONTROL

No rolling back, no panic pulls. This system temporarily holds the car in place on an incline, giving you a moment to switch from brake to accelerator and move forward with control and confidence.



#### SIX AIRBAGS

Standard across the range. Front, side and curtain airbags work together to keep you and your passengers protected from every angle.



## ELECTRONIC STABILITY PROGRAMME (ESP)

Helps you stay in control when conditions change. ESP automatically adjusts traction so you stay grounded through curves and corners.



Secure. Reliable. Built into the rear seats so you can transport your little ones with peace of mind.



# (With ABS) Braking (Without ABS)

#### ABS WITH EBD AND BA

The Anti-lock Braking System works with Electronic Brakeforce Distribution and Brake Assist to improve stopping power while helping keep the car stable under hard braking. Whether you're slowing down suddenly or braking on uneven surfaces, the system is designed to respond quickly and effectively.

#### MAJOR SPECIFICATIONS

Number of doors	4-0	loor	
Engine	Pe	Petrol	
	Engine Auto Stop Start		

#### DIMENSIONS

Overall length		mm	3 995	
Overall width		mm	1 735	
Overall height		mm	1 525	
Wheelbase		mm	2 450	
Tread	Front	165/80R14	mm	1 525
		185/65R15	mm	1 515
	Rear	165/80R14	mm	1 530
		185/65R15	mm	1 520
Minimum turning radius		m	4,8	
Minimum ground clearance			mm	145

#### CAPACITY

Seating capacity		persons	5
Luggage capacity Max.volume (manufacturer data)		litres	378
Fuel tank capacity		litres	37

#### ENGINE

Туре		Z12E
Number of cylinders		3
Number of valves		12
Piston displacement	cm3	1 197
Bore×stroke	mm	74.0 x 92.8
Compression ratio		13,0
Maximum output	kW/rpm	60/5,700
Maximum torque	Nm/rpm	112/4,300
Fuel distribution		Multipoint injection

#### TRANSMISSION

Туре		5MT	CVT
Gear ratio	1st	3,545	
	2nd	1,905	2.500
	3rd	1,240	0.392
	4th	0,906	
	5th	0,697	
	Reverse	3,273	2,895
Final gear ratio		4,389	5,643

#### CHASSIS

Steering		Rack & Pinion
Brakes	Front	Ventilated disc
	Rear	Drum, leading & trailing
Suspensions	Front	MacPherson strut with coil spring
	Rear	Torsion beam with coil spring
Tyres Size		165/80R14, 185/65R15

#### WEIGHTS

Kerb weight	kg	935-940	955-965
Gross vehicle weight	kg	1 375	1 400

#### ENVIRONMENTAL PERFORMANCE

Emission standard compliance	Euro6c
------------------------------	--------

#### MAJOR EQUIPMENT

Transmission	5MT	5MT/CVT
Grade	GA	GL+

#### CHASSIS

Tyres and wheels	165/80R14 + steel wheels with centre cap	\$
	185/65R15 + alloy wheels with centre cap	\$
Spare tyre and wheel	T135/70R15 + steel wheel (for temporary use only)	\$ \$

#### EXTERIOR

Front and rear bumpers	Body coloured	*	*
Front grille	Black	\$	
	Painted with chrome accent		*
Outside door handles	Body coloured	\$	\$
Tailgate opener	Electromagnetic type	\$	*

#### VISIBILITY

Headlamps	Halogen multi-reflector	*	\$
Headlamp levelling device	Manual	*	*
Position lamps	Standard	*	\$
Rear combination lamps	LED	*	\$
Green-tinted windows		\$	\$
Wipers	Front: 2 speeds (low, high) + intermittent + washer	*	\$
Rear window defogger		*	\$
Outside door mirrors	Body coloured	\$	\$
	Electrical adjust	\$	\$
	Electrical fold	\$	\$
	Built-in turn signal lamp	\$	\$
Anti-glare rear view mirror	Manual dimming		\$

#### STEERING AND INSTRUMENT PANEL

3-spoke steering wheel	Urethane	\$	\$
	With cruise control switch	-	\$
	With hands-free phone control		\$
	Tilt-adjust	\$	\$
Power steering		\$	\$
Tachometer		\$	\$
Information display	Segment display	\$	\$
	Clock	\$	\$
	Fuel consumption (Instant)	\$	\$
	Fuel consumption (Average)	\$	\$
	Driving range	\$	\$
Light-off and key reminder	Alarm	\$	\$
Door ajar reminder		\$	\$
Driver's seatbelt reminder	Lamp & alarm	\$	\$
Passenger's seatbelt reminder	Lamp & alarm	\$	\$
Low fuel warning	Lamp	\$	\$
Instrument panel centre ornament	Black	\$	\$
Side louvre bezels	Black	\$	\$









1,530 mm (165/80R14) 1,520 mm (185/65R15)



#### DRIVING AMENITIES

Electric windows	Front	\$	\$
	Rear	*	\$
Central door locking	Switch on driver's side	\$	\$
Remote-control door locks	With hazard lamp answerback function	\$	\$
Air conditioner	Digital	\$	\$
Heater		\$	\$
Rear ventilation		\$	\$
Pollen filter		\$	\$
Audio	Shark fin antenna	\$	\$
	Front speakers	\$	\$
	Rear speakers	\$	\$
	Bluetooth®*	\$	\$
	7-inch Display Audio	-	\$
	Rearview camera	-	\$
Cruise control			\$

#### INTERIOR

Cabin lights	Front cabin light (3-position)	*	\$
	Centre cabin light (3-position)	\$	\$
Sun visors	Driver's side with ticket holder + vanity mirror	\$	\$
	Passenger's side with ticket holder + vanity mirror	\$	\$
Assist grips	Passenger's side	\$	\$
	Rear x 2	\$	\$
Cup holders	Front x 2	\$	\$
Bottle holders	Front x 2	\$	\$
	Rear x 2	\$	\$
Centre-lower box		\$	\$
Shift knob	Black	\$	
	Black with chrome accent	-	\$
Parking brake release button	Black	\$	
	Chrome	-	\$
USB port	Console box x 1 (Type-A 2.4Ah)		\$
	Rear console□x 1 (Type-A 2.4Ah + Type-C 3.0Ah)	\$	\$
12V accessory socket	Console box	\$	\$
Foot rest	Driver's side	*	\$
Remote fuel lid opener		\$	\$
Console Ornament	Black	*	
	Silver	-	\$
Fabric door trim insert	Front	\$	\$
Door trim ornament	Black	\$	\$
Inside door handles	Black	\$	-
	Chrome	-	\$
Storage pockets	Front doors	\$	\$
	Rear doors	\$	\$

#### SEATS

Front seats	Seat height adjuster (driver's side)	<b>\$</b>	\$
	Head restraints (separate type)	\$	\$
	Seatback pocket (passenger's side)	\$	\$
Rear seats	Bench	\$	\$
	Head restraints (separate type) x 3	\$	\$
Seat upholstery material	Fabric for upper grade	\$	\$
Centre armrests	Rear (seat centre)	\$	\$

#### LUGGAGE AREA

Luggage area light			*
--------------------	--	--	---

#### SAFETY, SECURITY, AND ENVIRONMENTAL COMPATIBILITY

ABS with EBD function		*	\$
ESP®**		\$	\$
Hill hold control		\$	\$
Brake assist function		\$	*
Parking sensors	Rear	*	\$
SRS front dual airbags		*	\$
SRS side airbags	Front	\$	\$
SRS curtain airbags		*	\$
Seatbelts	Front: 3-point ELR seatbelts with pretensioner and force limiter	\$	\$
	Rear: 3-point ELR seatbelts (side, centre)	*	\$
ISOFIX lower anchorages	x2	\$	\$
ISOFIX top tether anchorage	Side	*	\$
Childproof rear door locks		\$	\$
Side impact door beams		*	\$
Immobiliser		\$	\$
Security alarm	Door + front bonnet	*	*
Visible VIN		*	*
High-mount stop lamp	LED	*	\$

#### s : Standard - : Not Available

Standard and optional equipment availability may vary for individual markets.

Equipment is subject to change without prior notice.

- \*: Bluetooth is a registered trademark of Bluetooth SIG, Inc.
- \*\*: ESP is a registered trademark of Mercedes-Benz Groupe AG.

The ESP is designed to help keep the Dzire under control. However, its effectiveness depends on driving conditions and the state of the road surface.

If the tyres exceed their grip limit and the wheels start to spin or skid, it may not be fully effective.









## EXTERIOR ACCESSORIES

1 | Door Visor
Four-piece set, smoked gray, for front and rear windows
Part No. 990J0M55UQ0-010

2 | Rear Windshield Spoiler

Personalize your car in style with Spoilers

Midnight Black Part No. 990J0M55U07-050

3 | Wheel Cover <sup>1</sup>
14" steel wheel, one piece
Pebble Gray Part No. 43250M55U00-QJ8

Mud Flap

Four-piece set to save your car from splashing mud

Part No. 72201M55U00-000

5 | Side Underbody Spoiler <sup>2</sup>
Personalize your car in style with Spoilers
Arctic White Part No. 990J0M55U07-060
Splendid Silver Part No. 990J0M55U07-070
Magma Grey Part No. 990J0M55U07-080
Alluring Blue Part No. 990J0M55U07-090
Gallant Red Part No. 990J0M55U07-100
Nutmeg Brown Part No. 990J0M55U07-110

6 | Front Underbody Spoiler

Personalize your car in style with Spoilers

Chrome Insert Part No. 990J0M55U07-010

Copper Insert Part No. 990J0M55U07-020

7 | Rear Underbody Spoiler <sup>3</sup>
Personalize your car in style with Spoilers
Chrome Insert Part No. 990J0M55U07-030
Copper Insert Part No. 990J0M55U07-040

8 | Body Side Moulding
Four-piece set. For increased protection with style
Chrome Insert Part No. 990J0M55U01-020
Copper Insert Part No. 990J0M55U01-040
Chrome Finish Part No. 990J0M55U01-010
Copper Finish Part No. 990J0M55U01-030

Only in combination with OE steel wheel (p/n 43210M55R01-39M) for GA and GL grade.
 These items can NOT be installed with Mud Flaps.





















## INTERIOR ACCESSORIES

1 | Tray Mat 1

Raised edges help to keep footwell clean. Made of TPE. Three-piece set

Part No. 75901M55U30-000

2 | Interior Styling Kit

Five-piece set, wood grain for front & rear door trim garnish and centre console garnish

Part No. 990J0M55UPJ-010 RHD

A carpet floor mat set is installed in all vehicles as an OE (original equipment).
 Please be careful NEVER to lay accessory floor mat set over the OE floor mat
 set. The OE floor mat set must be removed when any accessory floor mat set
 is installed.



## COPPER KIT

Combination of A, B, C, D, E, F
Part No. 990J0M55UES-010

DZIRE B

A | Front Under Spoiler
Copper Insert
Part No. 990J0M55U07-020

DZIRE

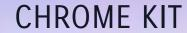
- Rear Under Spoiler
  Copper Insert
  Part No. 990J0M55U07-040
- C | Rear Windshield Spoiler Midnight Black Part No. 990J0M55U07-050

- Body Side Moulding
  Copper Insert
  Part No. 990J0M55U01-040
- E | Door Visor Part No. 990J0M55UQ0-010
- F | Cushion

  Beige
  Part No. 990J0M999L2-180



The models featured are shown for illustrative purposes.



Combination of G, H, I, J, K, L Part No. 990J0M55UES-030



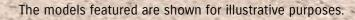
- H | Rear Under Spoiler
  Chrome Insert
  Part No. 990J0M55U07-030
- Rear Windshield Spoiler
  Midnight Black
  Part No. 990J0M55U07-050


J | Body Side Moulding
Chrome Insert
Part No. 990J0M55U01-020

DZIRE

DZIRE

- K | Door Visor Part No. 990J0M55UQ0-010
- Cushion
  Beige
  Part No. 990J0M999L2-180





## BASIC KIT

Combination of M, N, O, P
Part No. 990J0M55UES-050

- M | Rear Windshield Spoiler
  Midnight Black
  Part No. 990J0M55U07-050
- N | Mud Flap Part No. 72201M55U00-000
- 0 | Door Visor Part No. 990J0M55UQ0-010
- P | Key Chain Leather Brown Part No. 990J0M999KC-270



## **EXTERIOR COLOUR OPTIONS**







GALLANT RED PEARL METALLIC



NUTMEG BROWN PEARL METALLIC



ARCTIC WHITE PEARL



SPLENDID SILVER PEARL METALLIC



MAGMA GRAY METALLIC



BLUISH BLACK PEARL

All care is taken to ensure the accuracy of this brochure at the time of print approval. Specifications, features, prices and model availability may vary from those specified and may change without notice. Always consult your authorised Suzuki Dealer or refer to www.SuzukiAuto.co.za for the latest details on all models.

SUZUKI AUTO South Africa (PTY) Ltd will not be held liable for any loss as a result of reliance on the content of this brochure, whether in negligence or otherwise.

Vehicles are shown for illustrative purposes only and may not depict exact specifications. Published May 2025.





SUZUKI AUTO SOUTH AFRICA (PTY) LTD | Tel: 0861 511 111

No.52 Saturn Crescent, Linbro Business Park, Frankenwald, Marlboro, Sandton
www.SuzukiAuto.co.za



# SUZUKI

Suzuki understands that purchasing a new vehicle is a substantial investment. Our unwavering commitment to customer satisfaction is represented in our 'Suzuki Complete' package, which includes every aspect of after-sales support, with warranty, service plan, and roadside assistance standard.

#### Warranty

All Suzuki passenger vehicle models bought new from a dealership are covered by a comprehensive promotional warranty against any defects for a period of 5 year/200 000km. This is supported by a six-year body corrosion warranty subject to terms and conditions.

#### Service Plan

The Dzire benefits from a 4-year/60 000km service plan. This plan includes the replacement of oil, the oil filter, fuel filter, brake fluid, air filter and accessory belts, but excludes tyres, brakes and other wear-and-tear items.

#### Service Intervals

15 000 km or one year, whichever comes first.

#### Roadside Assistance

Every new Dzire comes with a five-year roadside assistance plan. Some of the benefits offered by this comprehensive package include: battery and locksmith call-out services, mechanical and electrical, breakdown towing (accident towing is optional), emergency medical rescue, vehicle repatriation and a stand-by-you roadside security armed-response service.

